## **Tablet Holder Stand**

### **TABLET-STD-ESS-SH-S (Small Shell)** TABLET-STD-ESS-SH-L (Large Shell)

The Tablet Stand Small is a small, steel portable holder used to display a 7.5"-10.5" iPad or Android tablet. It is perfect for use in retail environments, tradeshows and events. It can be positioned in either portrait or landscape configuration for versatility. The telescopic pole allows you to adjust the height to suit your needs. Security screws and a specialized Allen key make the unit both durable and theft resistant. The Small Tablet Stand is offered in black.



We are continually improving and modifying our product range and reserve the right to vary the specifications without prior notice. All dimensions and weights quoted are approximate and we accept no responsibility for variance. E&OE. See Graphic Templates for graphic bleed specifications.

### features and benefits:

- Available in black finish
- Universal tablet stand with telescopic height
- 2 bracket sizes avilable; small and large Small: 7.5"-10.5 screen sized displays Large: 10.5"-13.5" screen sized displays
- One year hardware warranty against manufacturer defects
- Made from steel
- Landscape and Portrait orientation

dimensions:				
Hardware	Shipping			
Assembled unit	Packaging: 1 Box			
Small: Landscape view: 14.17"w x 41.14"h 360mm(w) x 1045mm(h)	Shipping dimensions: Box: 40.5"l x 15"w x 6"h 1029mm(l) x 381mm(w) x 152mm(h)			
Portrait view: 14.17" w x 41.73"h 360mm(w) x 1060mm(h)	Shipping weight: Small: 20 lbs / 10 kgs Large: 21 lbs / 10 kgs			
Weight: 19 lbs / 9 kgs				
Large: Landscape view: 14.17"w x 41.14"h 360mm(w) x 1045mm(h)  Portrait view: 14.17"w x 41.73"h 360mm(w) x 1060mm(h)  Weight: 20 lbs / 10 kgs	additional information:			
	*iPad/Tablet not included			
	*Refer to PG. 2. for tablet specific fitting			
	*Remove tablet/ iPad from the shell after use; do not store the tablet/ iPad in the unit during transit			
	* Unit not recommended be shipped in molded case due to parts possibly getting scratched			
This product may include the following materials for recycle:	1 person assembly recommended:			
aluminum, select wood, fabric, cardboard,				



aluminum, select wood, fabric, cardboard, paper, steel, and plastics.



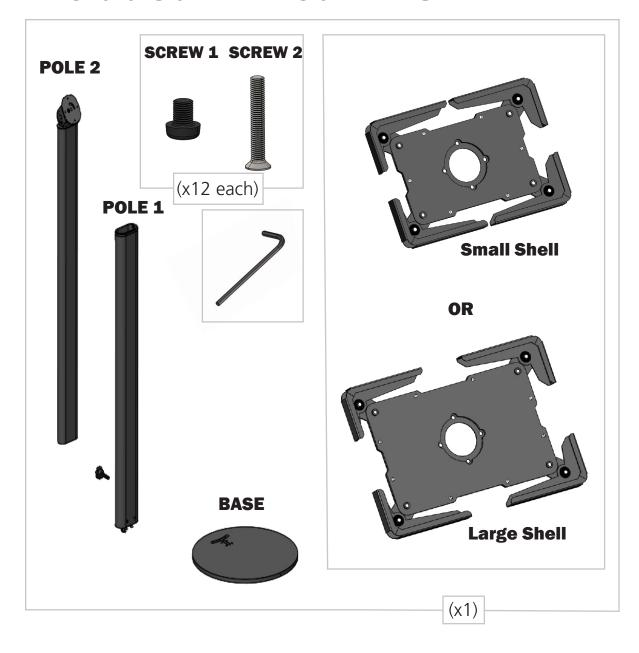
## **Choosing Your Size**

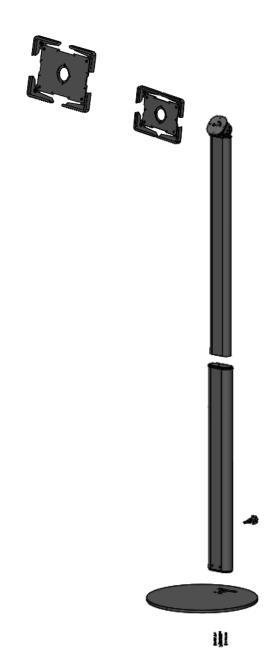
Use the table below to determine the correct shell size for your tablet.

If your tablet is not listed, refer to the shell size dimensions on page 1.

Common Tablets	Height	Width	Depth	Weight	Screen Size	Shell Size	
iPad Tablets							
iPad Pro 11 (2018)	9.74"	7.02"	0.23"	1 lb.	11"	Large	
iPad Pro 12.9 (2017)	11.04"	8.46"	0.23"	1.4 lb.	12.9"	Large	
New iPad (2018)	9.4"	6.6"	0.29"	1 lb.	9.7"	Small	
iPad mini 4	8.0"	5.3"	0.24"	.66 lb.	7.9"	Small	
iPad Air (2019)	9.87"	6.85"	0.24"	1 lb.	10.5"	Large	
iPad Pro 10.5	9.8"	6.8"	0.24"	1 lb.	10.5"	Large	
Android Tablets							
Samsung Galaxy Tab S3	9.34"	6.65"	0.24"	1 lb.	9.7"	Small	
Samsung Galaxy Tab S4	9.81"	6.47"	0.28"	1 lb.	10.5"	Large	
Microsoft Surface Pro	11.5"	7.9"	0.33"	1.73 lb.	12.3"	Large	
Asus ZenPad 3S 10	9.47"	6.44"	0.28"	1 lb.	9.7"	Large	
Kindle Fire 10	10.3"	6.3"	0.4"	1.1 lb.	10.1"	Large	
Google Nexus 9	8.99"	6.05"	0.31"	1 lb.	8.9"	Small	


# **Included In Your Kit:**





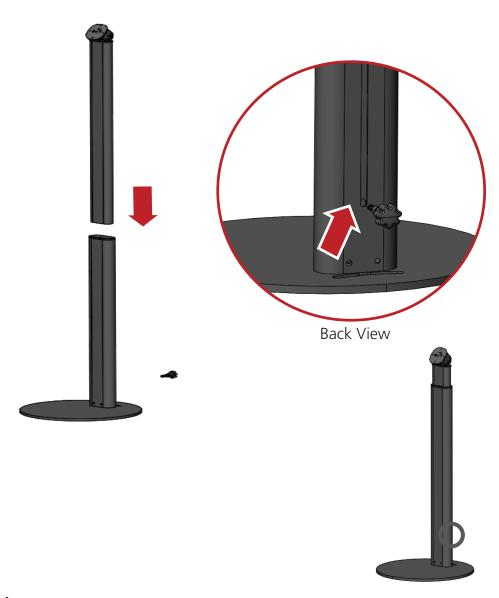
Step 1.

Attach POLE 1 to BASE using four SCREW 2's. The kit includes eight additional replacements of SCREW 2.



Step 2.

Slide POLE 2 into POLE 1. Screw hand toggle into POLE 2 to secure the fit.



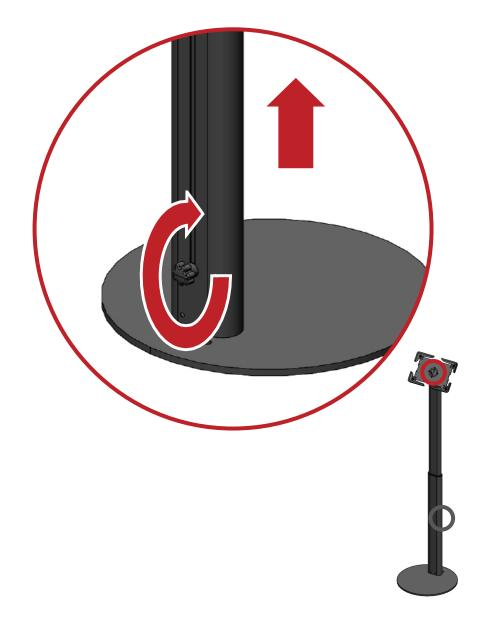
Step 3.

Attach shell to POLE 2 using four SCREW 1's. The kit includes eight additional replacement screws.



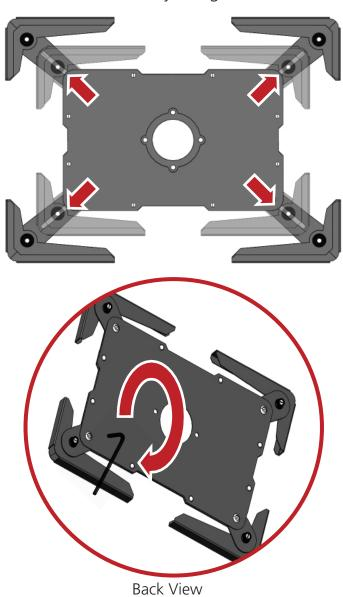
Step 4.

Adjust the height of the tablet stand by using the hand toggle on the lower back of the stand



### Step 5.

Adjust tablet shell by sliding the grips in the direction indicated by the arrows to fit your tablet. Use the hex key to tighten the fit.



Step 6.

Using your hand, rotate tablet to desired orientation.

